



# Cartridge

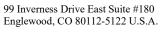
KC02 0.5ml / 1.0ml











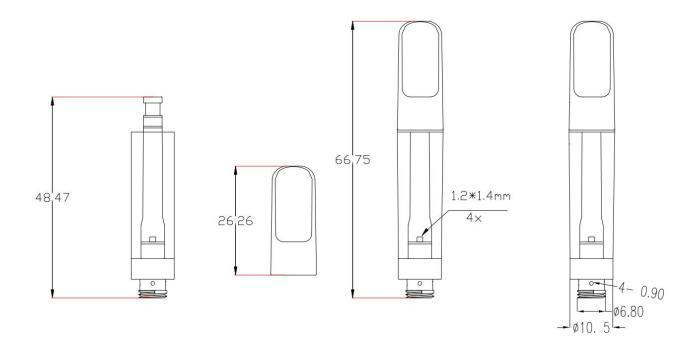








# **Dimension (Picture and Description)**



### **Features**

- Ceramic Heating Core
- **Ceramic Center Post**
- Pure Flavor, Large Clouds
- Open-Top Tank Design
- High Cost-Performance

















#### Main Technical Parameter

Item	Parameter
Volume	1.0ml
Resistance	1.4 Ω
Aperture Inlet	4 x φ1.8mm
Dimension	Ø10.7 × 65mm
Heating Core Material	Ceramic
Tank Material	PCTG
Mouthpiece Material	Ceramic
Center Post	Ceramic
Thread	510
Outer Thread Material	Chrome plated copper
Storage Temperature	23±5℃
Working Temperature	-10°C ~ +50°C

# Filling Guide

#### 1. Fill the tank with your cannabis oil.

Gently put the syringe between the airway and the outer wall of the oil tank and fill the tank with oil at a proper speed.

• Do not overfill or allow oil to enter the center airway!

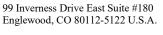
#### 2. Capping the Cartridge

Immediately after filling, insert and press-fit the mouthpiece until it is fully seated.

- Failure to insert the mouthpiece immediately after filling may cause leakage.
- We highly recommend using a capping machine or hand punch to press the mouthpiece.

## Storage

1. The storage temperature is  $23\pm5^{\circ}$ C and the humidity is  $50\pm10\%$  RH.



Tel: 1 (720) **303-6806660** Email: <u>sales@thekushcart.com</u>





#### Cartridge | KC02



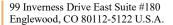
- 2. Place in a cool, dark and ventilated place.
- 3. Keep the disposable sealed storage and avoid direct sunlight.
- 4. The storage period should not be too long, so as not to exceed the shelf life of oil.

### **Notification**

- 1. Pay attention to the shelf life of filled oil.
- 2. Handle the product with care. Do not throw, or twist the product.

Tel: 1 (720) 303-6806660







**(7)** (9) (in)